

Copyright 2023 Edition 11/1/2023 Price \$10.00

**SEASTPENN** TRUCK EQUIPMENT INC The Right Choice



SALES • MANUFACTURING • SERVICE • PARTS www.eastpenntrucks.com • www.eastpennpartsonline.com



CENTURY



### YOU MAY NOTICE SOMETHING MISSING IN OUR NEW PARTS BOOK

With the ever changing market, prices are always changing so we've decided to remove all of our prices. At East Penn Parts Online, you'll now be able to access current prices and availability on all your favorite brands of towing parts. Our 24/7 parts website now makes your online experience even quicker and easier!

Throw in 100's of products at your fingertips, Gift Cards, Coupons and offers on our already low prices and over 100 truck manuals from all major manufacturers and you'll quickly realize why we're not just not another company selling towing equipment!

www.eastpennpartsonline.com It's time to make our home yours



### THE RIGHT CHOICE, EVERY TIME EVERYDAY SAVINGS ON OUR ALREADY GREAT PRICES AVAILABLE 24/7



# TABLE OF CONTENTS

This book serves as a reference guide only, pricing subject to change.



Copyright 2023 East Penn Truck Equipment. Please visit our website for current prices and availability.

# VISIT OUR SHOWROOM!



FEDERAL SIGNAL









# **SHOWROOM HOURS**

Open Monday-Friday



### 8:00am - 5:00pm

Eastern Division : 1100 Win Drive, Bethlehem, PA 18017 Western Division : 7298 W. Market St, Mercer, PA 16137



### EASY ORDERING NOW ONLINE, IN PERSON OR BY PHONE!



Eastern : Call us at 610-694-9234

Western : Call us at 724-342-1800

www.eastpennpartsonline.com

sales@eastpenntrucks.com

## STRAPS Wheel Lifts

### WWW.EASTPENNTRUCKS

East Penn Truck Equipment only supplies you with the best quality wheel lift straps made. Our straps are made tough to with stand the everyday wear and tear of the job. All of our products are USA assembled.





2" Tough Edge Strap w/ Mini J Tough edge strap with mini J on one end.

### P/N: 38-5J



2" Tough Edge Strap w/ Snap Hook Used on Dynmaic wheel lifts.

P/N: 38-3



2" Chevron Tough Edge Wheel Strap

lifts.

P/N: 38-1A

Used with Chevron wheel

2" Tough Edge Double Finger Hook Used on multiple wheels where wrap around style is needed.

### P/N: 38-4



14" Tough Edge Cross Strap Replacement cross strap with lined eyes for tie down systems.

P/N: 38-200S



### P/N: 38-200-CL



2" Strap with HD Flat Hook Replacement wheel lift strap with flat hook on one end.

P/N: 38-2



2" Tough Edge Strap w/ Sewn Loop Used on multiple brand wheel lifts including Jerr-Dan style.

P/N: 38-5



### P/N: 38-50-26

# Wheel Lifts STRAPS

East Penn Truck Equipment only supplies you with the best quality straps made. Our OEM straps are made tough to with stand the everyday wear tear of the job.

### East Penn Exclusives

Chevron Basket Strap Replacement basket strap used for Chevron or Challenger wheel lifts. (3) T hooks with 32" chain. New design for larger SUV wheels.

P/N: 38-62CL3EP

Chevron Truck Basket Strap Replacement strap for Chevron or Challenger wheel lifts. T hook on one side and 32" chain on the other. Web straps help secure tire.

# BUA BUA AS

Basket Straps w/ Hooks Replacement basket strap with two open hooks on one end and 2" strap on the other for use with ratchet.

### P/N: 38-64

P/N: 38-6



DOT Approved Chain Binder Tie down basket strap with ratchet & chains. P/N: 11-RT100



**1" Vinyl Coated Basket Strap** One cross strap with two T hooks. Commonly used with Century bodies.

P/N: 38- 61







2" Ratchet tie-down with double J hooks P/N: TD2-15DJ 15" TD2-20DJ 20" TD2-27DJ 27" TD2-30DJ 30"

4" Ratchet tie-down with double J hooks P/N: TD4-15DJ 15" TD4-20DJ 20" TD4-27DJ 27" TD4-30DJ 30" 2" Ratchet tie-down with flat hooks P/N: TD2-15FF 15" TD2-20FF 20" TD2-27FF 27" TD2-30FF 30"

4" Ratchet tie-down with flat hooks P/N: TD4-15FF 15" TD4-20FF 20" TD4-27FF 27" TD4-30FF 30"

# **STRAPS** DOT Approved Car Carrier Tie Downs

East Penn Truck Equipment only supplies you with the best quality tie down systems made. Our straps are made tough to with stand the everyday wear and tear of the job. Below are a variety of D.O.T. approved tie down systems.



# Ratchets STRAPS ACCESSORIES











38-22D



38-14



38-13





38-20



38-10F



38-8100R

Ratchets feature a patented double locking mechanism that offers double security making the ratchet more difficult to loosen or open during your tow. Never exceed the Work Load Limit (WLL.)

38-10CDouble Finger Hook38-10ASingle Finger Hook38-100RRatchet w/ Chain38-22DSnap Hook	1,665lbs. 1,665lbs. 3,670lbs.
38-100RRatchet w/ Chain38-22DSnap Hook	10
38-22D Snap Hook	3 670lbs
	5,070103.
	2,200lbs.
38-10 Standard	3,670lbs.
38-10B Tab	1,665lbs.
38-14 Parallel Hook	1,665lbs.
38-13 Snap Pin	3,300lbs.
38-11 Retainer	1,665lbs.
38-20 Wide Handle Std	3,670lbs.
38-10F Bent Finger Hook	2,000lbs.
38-8100R Gradual Release w/C	Chain 3,670lbs.



www.eastpennpartsonline.com

### **New Low Profile V-Chain Assemblies**

### **CHAINS**

East Penn Truck Equipment only supplies you with the best quality products. Our bridles are made tough to with stand the everyday wear tear of the job and survive rust and corrosion.



### Sports Car V-Assemblies

- Grade 70 zinc plated forged chain
- 4,700lb WLL
- 3" 3ply provides durable protection
- Tower's Edge cordura webbing
- Assemblies are 24" in length
- Ideal for compact cars

### N711-8CJ 8" J hooks w/ mini J hooks

Long "J" Hook Assemblies

- Grade 70 zinc plated forged chain
- 4,700lb WLL
- 3" 3ply provides durable protection
- Tower's Edge cordura webbing
- Assemblies are 24" in length

N711- 8CLT Long 15" J hook w/ T hooks





V-Chain w/ Hammerhead 15" Hook P/N: LP11-8H





V-Chain Assembly with 15" hooks P/N: LP11-8

V-Chain Assembly with 8" hooks P/N: LP11-8D V-Chain with cluster 3 foot legs P/N: LP11-8LU

# CHAINS Grade 70 Chain Assemblies

	Grade 70 Assemblies	s 4,700 WLL		1	
N711-1	15" Hook	8'		A	-
N711-6	15" Hook	10'		0	
N711-6J	15" Hook	10'		A REAL PROPERTY AND	
N711-6H	15" JHook w/Grab & H		- N7		
N711-6LUG1		10'	- 501	d in pairs	
N711-11D	5/16" Chain w/5/16"	Slip Hook 10'			
	N711-11D Sold in pairs		N711 Sold	-6J in pairs	
	11-6H in pairs	N711-6 Sold in pairs		N711-6L Sold in	
CHAINS	Hooks/Haro	dware			
A. A.	Fittin	gs & Hook Cl	usters		
11-7D Mini Grab	11-7J Mini J Hook	1-7H Mini T & J Hook	8" Forged J P/N: N711-1	15" Forged 0 P/N: N71	
A	Grab Hook, Forged Mini		Forged Mini J-Hook, T-Hook, & R-Hook	A	Pair of grab hooks on pear link
	J-Hook, R-Hook T-Hook		P/N: 11-7CLG		1. 1.
CU	P/N: 11-7CLG		P/N: 11-7CLG		P/N: N711-8E
	Slip Hook with Latch Ideal for making assemblie	es!		vis Grab Hook al for making as	ssemblies!
10	Grade 70 steel slip hook i a spring loaded latch. Attach w/ clevis pin	nlcuding	cot	ade 70 steel gro ter pin attachme	
and a	P/N: 11-38G7SHL		P/I	N: 11-38G8H	
	1/14. 11 300/ JIL	///			
AUL			1		

All hooks and hardware available in additional grades and options.



# PROVIDING STATE OF THE ART POWER SOLUTIONS FROM AIR-COMPRESSORS-WELDERS-GENERATORS & MORE!



# CHAINS Hooks/Hardware



3/8 G120 Sling Hook

Grade 120 slip hook with spring loaded latch. With eye hook. (multiple sizes & grades available)

### P/N: G12-38ESHL



Double Clevis A simple cotter and pin attachment method. Use for grade 70 chain.

P/N: 11-3DC1 5/16" P/N: 11-3DC2 7/16"



Chain Style Container Eye Link Designed to fit the corner eyes of shipping containers.

P/N: CL-1034



### Anchor Shackles

Anchor shackles with screw pin. Can be used to repair links to fitting attachments. The uses are endless.

P/N: 11-38SPAS P/N: 11-58SPAS P/N: 11-34SPAS



Web Sling Container Eye Link Designed to fit the corner eyes of shipping containers as an attachment point for rigging.

### P/N: CL-7034



Wide Body Shackles Simple design which makes them easy to use over and over again.

 P/N: 11-WBS7
 3/4"

 P/N: 11-WBS125
 1"

 P/N: 11-WBS18
 1.25"

 P/N: 11-WBS30
 1.5"



Guick Pin Web Shackles Fastest way to connect web shackles to eyes on recovery strap.

P/N: 9-S2 2" P/N: 9-S3 3" P/N: 9-S4 4" P/N: 9-S6HD 6"



The Buckle The buckle works great as an attachment point or a device used for shortening recovery.

P/N: WM-701124 4" P/N: WM-701125 6"

### Wire Rope



1	Special Or
	Swivel Wire Rope
3/8 x50′	438P\$50\$
3/8 x 75'	438P\$75\$
3/8 x 100'	438PS100S
3/8 x 150'	438PS150S
7/16 x 50'	4716PS50S
7/16 x 75'	4716PS75S
7/16 x 150	4716PS150S
1/2 x 75'	412PS75S

412PS100S

412PS150S

412PS2005

Standard Hool

### Self Locking Wire Rope

WINCH CABLES/ACCESSORIES

3/8 x50' 438PS50LH 3/8 x 75' 438PS75LH 3/8 x 100' 438PS100LH 3/8 x 150' 438PS150LH 1/2 x75' 412PS75LH 1/2 x 100' 412PS100LH 1/2 x 150' 412PS150LH 1/2" x 200' 412PS200LH

If you don't see the size you need, we can get it for you! Give us a call today for your specific wire rope needs.



 $1/2 \times 100'$ 

1/2 x150'

 $1/2 \ge 200'$ 

### **Replacement Latches**

Latch and spring used on most of today's loaded latches and older profile eye hooks that have single hole.

- P/N: 4-2TL P/N: 4-3TL P/N: 4-5TL P/N: 174007107
- 2 Ton 3 Ton 5 Ton 11 Ton



Snatch Block with Safety Latch Swivel Hook Bronzed brushed and grease-fitted. Includes safety latch and drop-down side panel to easily insert cable. P/N: 6I-2T3 2 Ton

Ton

Ton

P/N: 6I-3T3	3
P/N: 6I-4T4	4



Wire Rope Cable Clamp Heavy Duty wire core clip. 3/8" **P/N: 4-38WRC** P/N: 4-716WRC 7/16" P/N: 4-12WRC 1/2" P/N: 4-58WRC 5/8"



Imported Snatch Blocks with Shackle Features a screw pin shackle that attaches quickly and securely to D-rings or boom ends. **P/N: 6I-SW2T** 2 Ton **P/N: 6I-SW4T** 





Snatch Block w/ Chain Snatch blocks include chain and come in either 2 ton or 4 ton option. P/N: 6I-2TSW30 2 Ton P/N: 6I-4TSW30 4 Ton

# LIGHTING Warning Lights



MicroPulse C Series LED Light C Series perimeter exterior light with 6 high powered LEDs. Single and split color models available. P/N: FS MPSC-A



Whelen M6 Light Kit P/N: MI 124004444



Federal Signal FireRay 400 Series P/N: FS FR4C-A (Amber) P/N: FS FR4C-AW (Amber/White) Chrome Flange P/N: FS FR4MC Black Trim Ring: P/N: FS FR4MB



Federal Signal FireRay 600 Series P/N: FS FR6C-A (Amber) P/N: FS FR6C-AW (Amber/White)



Thin Profile Surface Mount Warning Light This 6 inch oval warning light comes with 14 LED's in 8 flash patterns. This light comes in red, amber or white.

 P/N: MX M63353R
 Red

 P/N: MX M63353Y
 Ambe

 P/N: MX M63353WCL
 White

 P/N: MX M50146
 Bezel

white. Red Amber

LED Flex Lamp Rear

P/N: MI 124004452

Marker Lights



Federal Signal MicroPulse Ultra P/N: FS MPS61U-A (Amber) P/N: FS MPS61U-AW (Amber/White)



Federal Signal MicroPulse C-Series P/N: FS MPSC-A (Amber)



Federal Signal MicroPulse P/N: FS MPSW6-A (Amber) P/N: FS MPSW6-AW (Amber/White)

Surface Mount LED Warning Lights are an affordable and effective way to bring visibility to your truck. They are offered in many varieties and include a plastic bezel.



Ultra thin Maxxima warning light with 3 LED Ambers. P/N: MX-M20383YCL



Ultra thin Maxxima warning light with 18 LED-flashable patterns. P/N: MX-M20384YCL



Maxxima warning light with 28 flash patterns. P/N: MX M20389WYCL

Maxxima warning lights available in additional flash and color options



Maxxima warning light with 1,800 Lumen LED scene light. P/N: MX MWL-32

### LIGHTING Warning Lights/SafeAll





Safe All Driveline Pro Adjustable for driveshaft repositioning

Safe All Remote Brake Assist Works with both air and

hydraulic brakes

P/N: SA RBA

•

P/N: SA DLP

### Safe All Remote Control

P/N: SA RC

Precise proportional control operation providing the ability to feather the hydraulic function(s) in both directions

**Digital and LED message** 

boards for vehicle or

trailer mounting - call us

for more details!



### Safe All Traffic Commander

- Dimensions: 62"W x 26"T x 6"D
- 4 sealed LED black bricks (IP67 certified)
- 18"T amber words and arrows (MUTCD) standards)

### P/N: SA TC



### Whelen Vertex Universal Hide-A-Way Strobe

The Whelen® Vertex™ is a small semi-hemispheric LED lighthead and is perfect for most applications where size and intensity are critically important. Self-contained unit using an in-line combination lamp driver/flasher. Only 7/8" in height.

P/N: PH VTX609A P/N: PH VTX609W CHROME FLANGE OPTION Amber Clear

# LIGHTING Work & Compartment Lights



#### Compact Work Light

This compact square work light features 2 Philips LUXEON M LED's, 1,350 lumens, polycarbonate lens and a black coated aluminum housing. 4.1"x3.2"x2.7". P/N: MX MWL-31SP



#### Multipurpose LED

Round high intensity work light

This work light features a white high intensity LED heavy duty light with black painted aluminum alloy housing flood beam.

Exterior Scene Work Light

measurements are 4"x6". P/N: MX MWL-35

This rectangular work light features

24 LED's, 1,500 lumens, polycarbonate

lens and cast aluminum housing. The

P/N: ALT W0904510P

### LED Work Light

This LED work light has 9 LED's, 2100 Lumens, black aluminum housing and an easy grip handle. P/N: MX MWL-36



### Exterior Scene Work Light

This rectangular work light features 24 LED's, 1,400 lumens, polycarbonate lens and cast aluminum housing. The measurements are 2"x9". P/N: MX MWL-34



#### Rectangular Work Light

This work light features 18 LED's, 3,100 lumens, polycarbonate lens and cast aluminum housing. 7.1"Wx3.7"Hx2.2"D. P/N: MX MWL-58

Mini-Square Work Light Compact and Economical! This mini work light features 4 LED's, 800 Lumens, 12VDC and 1.25amps. 31/4" x 41/4". P/N: MX MWL-20P

**4" Square Multipurpose LED** High Intensity Work Light

This work light features a white high intensity LED heavy duty worklight with black painted aluminum alloy housing flood beam. 27 watts. P/N: ALT W0904530P

### Lumitec LED H120 Light P/N: MI 50002172



### Round Multipurpose LED High Intensity Work Light This work light features a white high intensity LED heavy duty worklight with black painted aluminum alloy housing flood beam. 18 watts. P/N: ALT W0604510P

**Compact Interior Compartment Light** This low profile interior compartment light has 15 LED's and 240 lumens. It is constructed with

a polycarbonate housing and lens. Can be mounted on any flat surface. 1 3/8"x 5 ¾". **P/N: MX M84446CH** 



Lumitec LED Boom Scene Light P/N: MI 124004628

#### LED Strip Lighting

Silicone LED interior strip lighting offers flexibility when applied to tight radiuses. Comes in cool white, with an easy to install self-adhesive backing.

P/N: MX MSLS-2436	24″
P/N: MX MSLS-3654	36″
P/N: MX MSLS-4569	45″
P/N: MX MSLS-78120	78″

# LED Lightbars LIGHTING

### Allegiant 61" light bar

developed by East Penn and built by Federal Signal. This light bar allows you flash dual color combinations, all in one light bar! Amber Only, Amber & White, Amber, White & Blue. The Allegiant 61" light bar has discrete 9 conductor cabling, SpectraLux multi-color LEDTechnology and 28 flash patterns. No other light bar offers this level of flexibility.

- (16) LED modules, (2) work lights, (2) LED S/T/T - Wide angle light producing intense light

### Features:

- Stop/Turn/Tail Lights
- Exclusive Bed/ Work light function
- Class 1, CAC Title 13
- 30.2 lbs.
- 61"L x 2"H x 11-1/5"D
- 5-Year Warranty
- Additional color and functionality configurations available



- 60" Freedom Lightbar Intense wide angle light for a great price!
- (4) LED modules, (2) work lights, (2) LED S/T/T Wide angle light producing intense light
- 12 vdc / Flat mount Class 1 SAE certified 60"L x 12" W x 3 3/4" H



Don't forget the optional brackets!

East Penn

Exclusive



Whelen 10" x 10" Lights P/N: MI 124002708



72" LED Lightbar Intense wide angle light for a great price!

- 12 vdc / Flat mount- Class 1 SAE certified - 72"L x 12" W x 3 3/4" H

Whelen 16 Head LED light bar P/N: 50003036

Whelen 8 Head LED light bar P/N: MI 50003037

# LIGHTING Tow Lights/Accessories



We also stock a variety of other pin styles!



### 4 Way Male Adapter

Replacement plug and socket

Heavy duty die cast replacement socket for tow lights or other accessories requiring a 4 way plug. Lighting end. We Also Have 7 Pins in Stock P/N: 24-3P

# TowMate

### TowMate Carrying Case

Keep your light strip safe in this bag!

This carrying case is designed specifically for TowMate light strips. It will keep it protected, clean and scratch free! Ideal for your TM2.

### P/N: TM NCC-17



### P/N: TM MB100

### 4 Way Female Adapter

Replacement plug and socket

Heavy duty die cast replacement socket for tow lights or other accessories requiring a 4 way plug. Truck end. We Also Have 7 Pins in Stock P/N: 24-35



### **Magnetic Tow Lights**

Most popular and affordable tow light made!

This set features two 4" Stop/Tail/Turn lights in a rubber housing to absorb road shock with magnetic bases and 30' of wire. Simply plug the 4 pin plug in your trucks 4 pin socket, put the lights on the disabled vehicle and your ready to go. 12VDC.

### P/N: CP HDTL30B

### Don't forget your cable!

Heavy Duty Extension Cable



P/N: CP EXT30-4PP P/N: CP EXT30-7PP



### Tow Light Boots (PAIR)

Protect your customers car with these! Plastic boots for any magnetic towlight. Protects against scratching or chips. Sold in pairs.

### P/N: CP MB100

### Tow Light Accessories





### Tow Light Extension Cable

Add extra length to your run...

This 4 way extension cable features a male connector on one end and a female on the other to use in combination with your tow lights on a 4 way connector.

P/N: CP EXT30B



### Charge Cord

Recharge your tow lights quickly

This charge cord makes charging your tow lights quick and easy from a stan-dard cigarette outlet. 12V DC.

P/N: TM CC-STND



### 7 Pin Transmitter Truck style transmitter This is a 7 pin truck style transmitter with round pins. P/N: TM 5007



Interactive Montitoring System Never lose your lights again! This interative monitoring system (iMon)

operates with any system equipped with iMon electronics. Plugs into 12V DC. Life-time warranty. 12V DC. P/N: TM-TMSR

> UBG70 WYWAL AFREY WYWAL AFREY

Replacement Transmitter

Replace your broken or lost transmitter...

This TowMate transmitter will replace your lost or broken transmitter with no worry or fuss! Please give us a description of color wire you need when ordering P/N: TM 5004 Rechargable BatteriesRecharge your tow lights quicklyRechargeable sealed lead-acid batteries forTowMate wireless tow lights.P/N: TM-12V BattTM-2P/N: TM-6V7 BattTM-36



Hardwire Transmitter for Towmates Standard hardwire transmitter Electronics are injection molded to resist the elements. For use with Towmate Wireless Lightbars P/N: TM-HWTX Rocker Switch For Towmate Lighting Systems Easily control your non Powerlink lights with this switch. Install in your dash. This is not waterproof P/N: TM-SW-ROK

# LIGHTING Wireless Tow Lights



Easy functioning light for all your towing needs.

Tow light measures 22" and provides complete wireless stop, tail, turn signals. Mounts with two 90lb magnets and comes with a charge cord and 4 pin transmitter P/N: TM-TM22G-4

TowMato

### Wireless Tow Light

Easy functioning light for all towing needs

Tow light measures 21" and provides complete wire-less stop, tail and turn signals and four freatures on the opposing face. Mounts easily with two 100LB pull magnets. 12VDC.

P/N: TM215



### Wireless LED Tow Light Strip

Super slim design with full functionality!

This tow light is a must have in every towers business. Simply plug the 4 way transmitter into your trucks 4 way socket, put the light in place and flip the switch, its that easy! Includes 90lb magnets and provides fully S/T/T light functions.

### P/N: TM2 w/ Marker Lights



### Wireless LED Tow Light Strip

Durable housing means no cracking or rust!

This wide load bar is the answer to all your problems. Equipped with a 7 pin transmitter, three 2" marker lights and 300 feet of wireless capability, this is a must have in your aersonal. Each charge is good for up to 20 hours and it's simple to use. Simply plug the 7 pin connecter in your trucks 7 pin socket, strap on the vehicle, and flip the switch. 12 VDC. 6"H x 3 1/8D x 36" L.

**P/N: TM36** 36" P/N: TM48 48"

### TowMate Helios 38" Wireless Light with Lithium Technology

long lasting lithium battery



### 21" Wireless Tow Light

Light provides S/T/T. System features a solar panel for supplemental power increasing battery life reducing the need to charge. P/N: TMSP21





### Wireless LED Tow Light Strip w/ Monitor System Super slim design with full functionality!

This tow light is a must have in every towers business. Simply plug the 4 way transmitter into your trucks 4 way socket, put the light in place and flip the switch, its that easy! Includes 90lb magnets and provides fully S/T/T light functions. Comes with monitoring system. Run up to 10 hours on a single charge with a range of up to 300 feet.

P/N: TM2I w/ monitor system

This new rechargeable, removeable, long lasting lithium battery is a game changer for the towing industry. With up to 22 hours of run time and up to 10 years life expectancy, this will be your go to light for years! Comes in a variety of pin styles, please mention style needed when ordering P/N: TM-HL38BUC

### Lighting

### 2 Prong Pigtail Connector

This 2 prong male pigtail connector is made for LED clearance marker lights and includes a grounding wire pre terminated with a ring terminal.

### P/N: DC 8701



Amber Reflector Half moon amber reflector.

### P/N: AD CRK12A



**3-Pin LED Load Equalizer** This 3-Pin LED load equalizer is used to allow LED use with standard flashers.

### P/N: MX M50905



CV 93300A



### **Retangular Clearance Markers** Replacement rectangular clearance marker for

Chevron brand trucks. 3 1/2" L x 1 3/4" H.

P/N: CV 93300A P/N: CV 93300R

### 2 Contact Pigtail Connector

This 2 contact pigtail connector plus is made for use with single or dual func-tioning lamps. It features 11" of lead wire.

### P/N: DC 8720



**Red Reflector** Half moon red reflector.

### P/N: AD CRK12R



LED Millennium Marker Lights LED Millennium clear lens red and amber marker lights for carrier.

### P/N: MI 0312578 P/N: MI 0312580



IGHTING

### **3 Prong Pigtail Connector**

This 3 prong right angle pigtail plug is made for use in standard sealed single contact lamps.

### P/N: DC 8710



**Clearance Marker Light Bar** This clearance marker light bar is comprised of 3 marker lights wired together with 1 harness. Designed for mounting on the rear trailers to indicate a wide vehicle.

P/N: MI 0311519



MI 0305969R

**Retangular Clearance Markers** Replacement rectangular clearance marker for Chevron brand trucks. P/N: MI 0308969A P/N: MI 0308969R

# LIGHTING Clearance Lights





### **Round LED Clearance Lights**

Brighter and more reliable

Durable  $2^{1}/_{2}^{"}$  or  $2^{"}$  round clearance lights. LEDs have long life than incondescent lights and also are much brighter in coverage. Grommet (mx m50-100B) fits 2<sup>1</sup>/<sub>2</sub>" and (mx m50300-B) fits 2" light which are sold separately.

P/N: MX M09100R 2″ 2″ P/N: MX M09100Y P/N: MX M09100R/YCL 2″ P/N: MX M11300R 21/2" 21/2" P/N: MX M11300Y P/N: MX M11300R/YCL 21/2"



MX M09300RCL/YCL





MX M09300Y

MX M09300R

MX M09100R/YCL MX M11300R/YCL



### CV 94500R MI 0311512

CV 94500A MI 0311513



MI 0311514 MI 0311515

### **Round Clearance Lights**

Cost effective and affordable

Durable 2 <sup>1</sup>/<sub>2</sub>" or 2" round clearance lights. Chevron/ Century/Vulcan OEM Led replacement lighting. Fits any 2 or 2 1/2" clearance hole. Please specify when ordering. Grommet (CV 93150) fits 2 1/2" and (MX M50-300B) fits 2" light. The grommets are sold separately.

P/N: CV 94500R	2″
P/N: CV 94500A	2″
P/N: CV 94500C	2″
P/N: MI 0311512/R	<b>2</b> 1/2"
P/N: MI 0311513/Y	2 1/2"
P/N: MI 0311514/RCL	2 1/2"
P/N: MI 0311515/YCL	<b>2</b> 1/2″

3/4" Mini Combination Clearance Markers

Superior LED lights around the size of a penny

Tiny LED marker lamps which take up less space and measure 3/4" in diamter. Includes black grommet. Chrome grommet option sold separately.

P/N: MX M09300R P/N: MX M09300Y P/N: MX M09300WCL P/N: MX M09300RCL

1 1/4" Combination Clearance Markers Superior LED lights around the size of a quarter LED marker lamps which take up less space and measure 1.25" in diameter. Includes black grommet. P/N: MX M09400Y P/N: MX M09400R





MX M09400R

# Back-up Lights LIGHTING



### LED Back-Up Lights

Durable and reliable extra life LEDs Sealed unit with rugged durability and 100.000 hour rated LED life. Available in

100,000 hour rated LED life. Available in rectangular, oval and round. Grommets sold separately.

### P/N: MX M42213 P/N: MX M63150 P/N: MX M42324

Incandescent Back-Up Lights Affordable and great quality

Sealed incandescent back up light. Both the 4" round lens or oval lamp available. 4" Lens mounts in a standard 4 1/2" hole, Oval lamp is 6 1/2" L x 2 1/4 W.

P/N: JD1000 (White) P/N: CV 92600 P/N: CV 95500



# LIGHTING Body Lights



Rectangular LED Stop/Tail/Turn Stop/Tail/Turn featuring 44 LEDs measuring in at  $5\frac{1}{4}$ " L x  $3\frac{1}{2}$ " W. (cv 96550) grommet sold separately.

### P/N: MX M42201R



Rectangular Red Clear S/T/T LED Red Clear stop/tail/turn light. 5.3" W x 3.4"H. Grommet sold separately.

P/N: M42213RCL

Mx M63322RCL



Rectangular Park/ Front/Turn. Also available in clear lens.

P/N: MX 42213Y

Mx M63100Y

Mx M63100R

LED Stop/Tail/Turn These rugged S/T/T offer the highest durability and extra long life you can find. Grommets sold separately.

P/N: MX M63100R P/N: MX M63100Y P/N: MX M63322RCL



Round Stop/Tail/Turn Stop/tail/turn light. 4" Round, 12 VDC.

P/N: JD1000 Incandescent P/N: JD1000LED LED

and the	TARANA	(Acardon )	Distantion I
	A and		14/2018
North Contraction	allerich 17	Million (SI)	
CON CON	(ASSESSOR)	State of	COPER-
Seal In	and and the	THE ATTA	
(Income)	(Acres)	100.00	1900 miles
1000	1.17 49.30	1117 -127	11 000 001
Ser All	March 1	Ittlans-AM	Miller All

Miller Industries wrecker taillight

### P/N: MI 0311508



Rectangular Stop/Tail/Turn Stop/tail/turn light. Measures 5 1/4" L x 3 1/2" W. Grommets sold separately.

P/N: CV 96500 Incandescent P/N: CV 96500LED LED



# SAME DAY SHIPPING!

GroundDeliveryNextDayDelivery2DayDelivery

## GET THE PARTS YOU NEED... WHEN YOU NEED THEM!





Over 20 years, East Penn Truck Equipment has grown to two locations in PA to service all your equipment needs. Our team of professionals have many years of experience in the design and building of trucks that give you pride in our industry, not to mention we have two state of the art facilities to create and custom design the truck you're looking for along with quality products to match.

We also do custom paint work with our state of the art paint booths using Axalta paint products resulting in delivering the truck of your dreams.



Eastern Division 1100 Win Drive Bethlehem, PA 18017 800-432-5446 Western Division 7298 W. Market St Mercer, PA 16137 800-TILT-BED

# Turn your dreams into reality...TODAY!

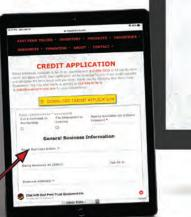


Don't settle for anything less!



# THE RIGHT CHOICE, EVERY TIME PROVIDING THE FINEST BUILT MILLER INDUSTRIES TOWING EQUIPMENT IN THE U.S.

- In-House Fabrication & Engineering
- Custom Installations
- Restorations Services



Financial Services Use our instant online credit application and take the next step toward obtaining your financing needs INVENTORY

Ease nom linds Experiment Anorgan you that injenses quarky in stratements that sub-planting magnitude thom such sub-starts assessment. We also that is a sub-sub-start assessment that the sub-sub-starts assessment assessment assessments are sub-sub-starts assessments. The planet is name to sub-sub-starts assessments are in Sub-sub-starts assessments are in Sub-sub-starts assessments. The planet sub-sub-starts assessments are in Sub-sub-starts assessments are in Sub-sub-starts assessments. The planet sub-sub-starts assessments are in Sub-sub-starts and sub-starts assessments are in Sub-starts and sub-starts assessments are in Sub-starts are starts are in Sub-starts are in Sub-starts are starts are in Sub-starts are in Sub-

r Penn

Find brochures Find brochures on the latest truck models from all manufacturers

**Browse Our** 

Inventory Search by new vehicles.


used vehicles, chassis and specialty inventory

### www.eastpenntrucks.com

GIVE OUR SALES PROFESSIONALS A CALL TODAY TO GET THE LATEST INCOMING CHASSIS INVENTORY! BETHLEHEM 610-694-9234 724-342-1800 MERCER







### NOW AVAILABLE AT EAST PENN





Hook Lift Trucks - 100 Series Hook Lifts 7,500-20,000 LB. Capacity





Hook Lift Trucks -200 Series Hook Lifts 22,000-24,000 LB. Capacity





Hook Lift Trucks 400 Series Hook Lifts 33,000-40,000 LB. Capacity





Heavy Duty Series Hook Lifts 54,000-65,000 LB. Capacity

NOW AVAILABLE AT EAST PENN

# TOWING EQUIPMENT In The Ditch X-Series Dollies

### In The Ditch X-Series Dollies

The new innovative X-Series dollies from In The Ditch offer two choices to best fit your needs.

### Automotive Grade DOT approved Extended Life X-Series sealed hub

The only DOT approved hub in the entire world! These dollies are very little maintenance, no more greasing your hubs to make sure they are ready to perform. Just routinely check the dollies before use, it is that simple!

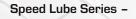
### **Speed Lube X-Series Lubrication**

The Speed Lube X-Series allows for easy lubrication with a conveniently located Zerk fitting. It has never been easier to lube the dollies for use!

What do these dollies have to offer?

- 2 choices in tire size load capacity SD (3,040LB) or XD (4,000LB)
- Ergonomic design for easy handling
- 2 breakover bar insertion points allowing for the ability to roll the dolly
- Bolt on replaceable spindles
- Easy to use camlocks
- Two hub designs
- Available in both black coated finish or zinc-plated





SLX-SD Black Powder Coat – ITD2878 SLX-SD Zinc Plated – ITD2878-P SLX-XD Black Powder Coat – ITD2890 SLX-XD Zinc Plated – ITD2890-P





Extended Life Series -

XL-SD Black Powder Coat – ITD2778 XL-SD Zinc Plated – ITD2778-P XL-XD Black Powder Coat – ITD2790 XL-XD Zinc Plated – ITD2790-P

# In The Ditch Speed Dollies TOWING EQUIPMENT

### East Penn Exclusive Dolly Basket

This dolly storage basket is an East Penn exclusive product! The basket holds dollies, break over bar, axle tubes and straps in one convenient location. It has never been easier to transport your dollies on your carrier! **Sold Individually.** P/N: EPdollybasket



In The Ditch

# BEST BUY!

#### **Integrated Speed Mount**

This all in one speed dolly storage mount makes transporting your dollies a snap. Each speed mount holds a single dolly, axle bar and break over bar. Comes with lock and key for security.

Sold Individually.

P/N: ITD 1349



### Locking Simple Mount

The Locking Simple<sup>™</sup> Mount is a basic, cost-efficient dolly mount. The Simple<sup>™</sup> Mount is built to snuggly fit the frame of a Speed® Dolly and mounts securely to the deck of a wrecker.

### Sold Individually. P/N: ITD 1564 P/N: ITD 1561 P/N: ITD 1555 SHORT STYLE



### **Double Axle Rack**

This lockable axle storage rack holds two aluminum telescoping axles and a lightweight break over bar. The break over bar is cradles between the two axles and is held in place with a thumb screw system. The double axle rack consists of two pre drilled pieces that install quickly and easily.

### Sold Individually. P/N: ITD 1027

**Modular Speed Mount** 

This mount is a solution to mount your speed dollies on a composite body. With an adjustable dolly cradle, this will accomodate many composite body styles.

Sold Individually. P/N: ITD 4665L P/N: ITD 4665R



Carrier Dolly Mount Store your In The Ditch Speed Dolly on your car carrier! Sold individually Sold Individually. P/N: ITD 1347

### **TOWING EQUIPMENT**

### In The Ditch Speed Dollies

### Telescoping Aluminum Axles

Light weight axle tubes New Style In The Ditch 4th generation telescoping axles tubes for all X-Series dollies. Sold Separately

### P/N: ITD 1751



# Custom snap button for Speed Dolly aluminum telescoping axles.

Stainless Steel Snap Button

n The Ditch

### P/N: ITD-7008



**Dolly Tires and Rims** 

*Replace damaged tires easily!* Replacement tires, rims or complete tire assemblies are available for any make of dolly.

P/N: ITD 7009	4:80x8 Tire only
P/N: ITD 7093	5:70 x 8 tire only
P/N: ITD 7094	8″ Alum wheel
P/N: ITD 7096	5:70 x 8 Alum wheel/tire
P/N: ITD 7098	4:80 x 8 Alum wheel/tire

Replacement Breakover Bar Lightweight bar! Replacement breakover bar for In The Ditch dollies. Bar only weighs 8lbs!



Dolly Rachet Strap Replacement dolly rachet strap for speed dolly. 2 needed for dolly set.

### P/N: ITD-1344



### Dolly Mount Locks

P/N: ITD 1452

Replaceable locks for your "In the Ditch" dolly Replacement vise locks for In The Ditch dolly mounts.

P/N: ITD 7020

### Swing Arm Mounts

Easy storage solution for dolly breakover bar and axle tubes. Quick mounting in back of pick up, on top of a toolbox or on a wrecker deck. Can use a padlock with this mount system, sold as a set.

### P/N: ITD-1242





Dolly Bunk Set Fit all sizes and brands of dollies! Set includes two complete dolly bunks and two lockable retaining chains.

P/N: ITD 1023

# In The Ditch/GO JAK TOWING EQUIPMENT



Dolly Pin Kit

Includes: 1-1/2" SS Washer 1-1/2" Nut 1- ITD 7377 2- ITD 7379

P/N: ITD 7394

### **Complete Hub Assemblies**



"Fast and Easy Replacement" Complete hub assembly for the In The Ditch dollies. Replacement is quick and easy! In The Ditch Replacement sealed hub bearing kit for the X-Series Dollies

P/N: ITD 7357



### Complete Hub Assemblies

"Fast and Easy Replacement" Complete hub assembly for the In The Ditch dollies. Replacement is quick and easy! In The Ditch Replacement sealed hub bearing kit for the X-Series Dollies

P/N: ITD 7003 P/N: ITD 7395

### **GO JAKS MODEL 5000/6000**

Allows 1-2 people to move a car freely. This combination jack/dolly will let you lift and move a locked, blocked or disabled vehicle by hand in just a few short seconds. Prevents damage to oil pans and ground effects. Rated at 1,250lbs each and accommodates 13" to most low profile 16" wheels up to 9" wide. Gojaks will not replace towing dollies but do allow you to have the ability to position vehicles by hand.

### P/N: WTD GJ5000 MODEL 5000 1250lbs rated P/N: WTD GJ6000 MODEL 6000 1550 lbs rated

### **GO JAK Mounting Brackets**



### Go Jak Holders (Pair)

Steel mounting brackets to hold two GoJaks of any size. Mount to any flat surface and be ready to go in minutes! Sold in pairs!

### P/N: AD-GJ101



### **GO JAK Holders**

Universal locking Go Jak bracket. Securely hold GoJak in place with ratchet teeth. Add your own padlock for added security

### **P/N: AD GJ108**

Eastern Division: 610-694-9234 | Western Division: 724-342-1800 For pricing and availability, visit us online at: www.eastpennpartsonline.com

### **Replacement Bearing**

The answer for damaged or broken bearings! The follwing are accessories to fix broken or damaged bearings.

P/N: ITD 7011	Grease Seal
P/N: ITD 7112	Bearing
P/N: ITD 7013	Dust Cap
P/N: ITD 7118	1" Bearing and Race
P/N: ITD 7119	1" D washer
P/N: ITD 7120	1″ Jam Nut
P/N: ITD 7121	1" Nut Retainer
P/N: ITD 7122	2" SLX Dust Cap
P/N: ITD 7123	2" SLX Dust Cap Plug



### TOWING EQUIPMENT

### **PTO Cable**

All makes and models of equipment. Vertical stand cable that provides smooth operation. Available in multiple sizes.

P/N: BP-R04D4-5X06 P/N: BP-R04D4-5X10 P/N: BP-R04D4-5X20

6' Long 10' Long 20' Long



#### Spreader Bar

Designed for use in all types of heavy through light duty lifting applications, this unique spreader bar allows for executing straight vertical lifts without damaging or collapsing the sides of the casualty. (sold individually)

### P/N: MI 124004417

Don't Forget Mounting Brackets to Properly Secure Your Spreader Bars!

### P/N: MI 124004426



### Wheel Chock

Durable, heavy-duty rubber construction! Rubber wheel chocks are designed for durability and ease. Wheel chocks sold separately.

### P/N: BP WC1086UWH

#### **Container Skates**

Moving heavy objects is much easier when using container skates

P/N: 48-CSP6 Skate with plug P/N: 48-CSP5 Low profile skate

### **Truck Equipment**

### Throttle Cable

Control the idle from the cab! Weatherproof handles cable keep the weather at bay. Turn knob to raise idle or push button to release it. Adjustable locking control.

P/N: 13-1A	6' Long
P/N: 13-1	10' Long
P/N: 13-2	15' Long
P/N: 13-3	20' Long



### Tire Skates

Easily slide along any surface. Wedge the skate under a vehicle and it will slide along without sticking. Great for loading on to carrier beds or postioning a vehicle behind your truck prior to hook up. Each set

P/N: 48-1

includes 4 skates.



Spreader Bar Rigging Kit

**P/N:** 

MI 124004724

Kit includes three 1 1/2" screw pin shackles, two 1 ¼ screw pin shackles, two orange 5 foot straps and two blue 10 foot straps.

Wreckmaster Interlocking Tire Skates (NEW STYLE) P/N: 48-701135

### Truck Equipment

### **TOWING EQUIPMENT**

#### Starter Frame Forks

Axle fork kit from Miller Industries have a 2" wide opening. Sold in pairs

### P/N: MI 124004454



### **Aluminum Tire Stand**

This aluminum stand is the safest way to support tires for fork placement. It allows you to avoid injuries and provides a solid, stable base. Lifts 6" from the ground. 6,000lb rating each, 12,000lb rating per pair.

P/N: ITD 1132





### Speed Chock Kit

Never get frustrated with chock again with the In The Ditch Speed Chock Kit. These chocks easily anchor. These mounts are pre drilled for easy installation.

### P/N: ITD 1010

#### Lug Wrench Bracket

Keep your tool box organized with this lug wrench bracket. Lug wrench bracket holds up to 2 lug wrenches. Bracket is made from aluminum.





**Chevron Tow Bar Adapter Bracket w/ Mount Bracket** This mount is designed to hold the Chevron autogrip tow bar adapter. Comes with pre-drilled holes & can be locked.

### P/N: ITD 1111



### Alloy Scotch Block

Used for light to heavy duty towing. The alloy scotch blocks are lightweight and weigh only 19lbs.  $7'' W \times 10.25'' L \times 8.13'' H$ 

### P/N: ITD 1096




Aerosol Can Mount This aluminum aerosol can mount is the solution for storing multiple aerosol cans. Bolts to any flat surface.

### P/N: ITD 1020



**Shelf with Removable Divider** This aluminum storage shelf keeps your truck organized and clutter free. Dimensions are 21" x 3" x 3" and contains a removable divider.

P/N: ITD 1103



#### Mountable Shelf

This aluminum storage shelf keeps your truck organized and clutter free. Dimensions are 6" x 3" x 3".

### P/N: ITD 1106

# TOWING EQUIPMENT Truck Equipment



### Rubber Clamps (PAIR)

Quick fist clamps for any application Grips up to 25lbs per clamp and from 5/8" to 13/8" diameter. Attach with industrial adhesive or with bolts.

### P/N: BP RC10S Small P/N: BP RC10L Large



Measuring 15' tall when fully extended, the collapsible ladder can be easily compressed for in-truck storage. For use in the field, the ladder has a maximum weight capacity of up to 330 pounds and it is CE-and OSHA approved.

### P/N: MI 124004656

### **Heavy Duty Shovel**

This shovel has a large blade and is strong enough for the toughest road side clean ups. P/N: AD RC1B

### Heavy Duty Broom

Plow through the toughest sweeping loads with this heavy duty broom w/ medium bristle & telescoping handle. P/N: AD BRK18A

### **Dust Pan**

This aluminum dust pan is designed for road side clean up. P/N: AD SDP



### **Steel Trash Cans**

Hold the mess without using much truck space. Comes with removable lid. Made of galvanized steel. 6 Gallon - 12 1/2 " D x 14 1/4" H

P/N: ITD 1087 6 Gallon



5 Gallon Cans P/N: ITD7041





H<sub>2</sub>O

### **Universal Spring Tube**

This is a great place to attach the hook on a winch line when not in use. 3 Different mounting options for hundreds of applications. P/N: ITD 1196

Sling Straps (PAIR) Fits all popular brands and models 10" x 47" 4 Hole P/N: 1-1

### 2 Piece Shovel

This easy to store shovel collapses down to 24" L. Blade measures 10"W x 12"H. P/N: AD RC40



**XD Extreme Duty Trash Can Holder** P/N: ITD1374

### **5** Gallon Gas Can Mount

Fits all gallon gas/diesel cans. Easy to mount with four 5/16" bolts. Made from aluminum.

### P/N: ITD1091

Can Mount Fits 6 gallon trash cans.

**6** Gallon Wrecker Trash

Mounts easily with pre drilled holes that fit easily to Pro Series tool boxes.

### P/N: ITD 1054



Eastern Division: 610-694-9234 | Western Division: 724-342-1800 For pricing and availability, visit us online at: www.eastpennpartsonline.com

Diesel

## Truck Equipment TOWING EQUIPMENT

Versatile mini wedge slips apart tight

weatherstripping. 51/4"L x 1"H

Easy Wedge Tool

P/N: ST 21730

#### Easy Glow Lockout Kit

Everything you need in one kit! This package is equipped with a  $4\frac{1}{2}$  reach tool, non marring plastic wedge, plastic paint protector and lock knob strip tool. P/N: ST 32955



#### Inflatable Wedge

One button release This simple one button release valve wedge is great for anyone! just slip the flattened wedge into the door frame and inflate. P/N: ST 32922 P/N: ST 32923

Easy Wedge Tool Big Easy non marring wedge. 61/2"L x 31/4"W P/N: ST 32920

**Big Easy Loop** 

Locksout easier to handle with loop Loops snaps on easily to BigEasy and provides easier leverage to pull handles open. it is made from tough mateial to provide strength and flexibility. This tool makes lockouts fast! P/N: ST 32903

#### **Big Easy Extend**

Reach easier with this extender! The Big Easy Extend simply connects to the Big Easy. It can easily grab things across the vehicle and can also easily reach the hood release latch on most vehicles. P/N: ST 32905



**Big Easy Carrying Case** 

Convenient pocket for all your tools! The Big Easy carrying case features a long compartment and a smaller compartment for all your carrying needs. Also has Velcro and snaps to reduce chance of tools being lost. Tools sold separately. P/N: ST 32935

> Plastic tip for Steck Big Easy long reach door tool P/N: AD1426004



Easy Lock Out Tool

29" Little Easy Lockout Tool P/N: ST 32908

**Big Easy Paint Protector** 

Easy and quick to use! The Big Easy Paint Protector is a must have when dealing with lock outs! Reduces friction between the car door and the Big Easy which minimizes powder coating from rubbing off. P/N: ST 32924







Smart Light
P/N: AT ASL

Air Wedge Repair Kit P/N: AT AW-RPK



Wedge Wedgee With Strip Savers Attached P/N: AT WEDGEE Access Tools Replacement Tips for Long Reach Tools SOLD ONLY BY DOZEN P/N: AT SNG-TIPS

Flat Max Long Reach Tool The product features a loop tip, hook tip and is 60 inches long. P/N: AT ACT-FMT

Long Reach Remote Control Button Master P/N: AT RCBM Heavy Duty Long Reach Remote Control Button Master P/N: T RCBMHD



Spare Tire Kit P/N: AT STK2 Air Wedge P/N: AT AW

Long Reach Lightning Rod P/N: AT LR

Strip Savers
P/N: SS





One Hand Jack Set P/N: AT OHJS4



## In The Ditch Speed Dollies TOWING EQUIPMENT

ADDITIONAL

ACCESSORIES

Booster Plug Connector

P/N: AD GL8

Replacement Plug Eng

N: PH PJM30PC

**Booster Plug Cover** Plug cover with lanyard

P/N: PH PJM30DC

500 Amps battery clamps



#### **Booster Cable Assembly**

High quality jump start kit that will be sure to jump start disabled vehicles quickly and safely. 500 amps.

P/N: PH JM30

Set Includes: 30' of 4 guage copper wire Removal handles All necessary hardware and dust cap

### Heavy Duty Truck Wheel & Hub Covers

#### **Rear Replacement Hubcover**

For use with aluminum wheels. Made from rugged stainless steel and polished to a mirror bright finish. Installation is quick and easy and does not require lugnut removal unless noted.

#### Medium trucks with 8 lug wheels

(2.88" hex bolt length, 6.25" hub diameter) P/N: PH Q1009

Medium trucks with 10 lug wheels

(2.88" hex bolt length, 6.25" hub diameter) P/N: PH Q2010

Heavy trucks with 10 lug wheels

(2.88" hex bolt length, 8.25" hub diameter) P/N: PH Q2020

#### Front Hub Caps

Traditional halfmoon shape front hub cap. Hubs fit securely and easily with snap on feature. Clips included. P/N: PH Q1401 4 spline

### **MAXIMIZE YOUR SAFETY**

Don't Forget the Cone Holder!



**Deck Mounted Cone Holder** P/N: ITD-1180

**Traffic Cones** This durable cone maintains it's brightness and flexibility. Meets MUTCD and NCHRP-350 requirements. P/N: AD TCG28N



**Triangle Reflector Kit** Collapsable, reflective triangles feature weighted bases, which allow them to rotate 1/4 turn and stay upright. P/N: 26-3



Fire Extinguisher 2.5 LB DOT Fire Extinguisher

P/N: AB 1696423C2



### Replacement Parts

### **TOWING EQUIPMENT**

L-Arm Scoop Pan P/N: CV 65245 \$41.78



#### Chevron L-Arm

Chevron L-Arm for Series 10,14,20 car carriers & Chevron 408 and 410 wreckers. *Scoop pan sold separately* 

P/N: CV 65250R Passenger P/N: CV 65250L Drivers



### Chevron L-Arm

Chevron L-Arm for LMD/510/512 wreckers. Scoop pan sold separately

P/N: CV 66250R Passenger P/N: CV 66250L Drivers Miller L - Arm Replacement Miller L-Arm. Fits Vulcan & Century trucks.

P/N: MI 08006748

Miller Replacement Retainer Scoop Vulcan 4,000lb L-arm used with the 880 series and most Vulcan/Century carriers.

P/N: MI 8700180 Passenger P/N: MI 8700190 Drivers



Miller Replacement Retainer Scoop Vulcan 6,500lb L-arm used with the 896 series.

P/N: MI 896390000 Passenger P/N: MI 896397000 Drivers

**Chevron 3**<sup>1</sup>/ <sup>2</sup>" **Wheel Grid** This chevron 3<sup>1</sup>/<sub>2</sub>" replacement wheel is used on the following models; Series 10, 14, 20 car carriers and Model 408/410.

P/N: CV 65265R Passenger P/N: CV 65265L Drivers



Miller Wheel Grid Assembly Complet Vulcan wheel grid assembly. Right hand, stop pin and plunger inc. Fits 804, 860, 870,880 and most carrier models

P/N: MI 8800800 Passenger P/N: MI 8800900 Drivers

#### Chevron 4" Wheel Grid

This chevron 4" replacement wheel is used on the following models; 510/512/LMD wreckers.

P/N: CV 66260R Passenger P/N: CV 66260L Drivers



Miller Wheel Grid Assembly Complet Vulcan wheel grid assembly. Right hand, stop pin and plunger inc. *Fits 850,896 & 897 models* 

P/N: MI 124008001 Passenger P/N: MI 124008002 Drivers Contact us for all Jerr-Dan replacement parts!



Miller Standard Grid Assmebly Complete miller wheel grid assembly. Use wheel retainer # 0801332 for use with this wheel grid.

P/N: MI 0909498R Passenger P/N: MI 0909498L Drivers

### **Replacement Parts**

Fork Holder Adapter

P/N: CV 66280

P/N: CV 66280

Chevron fork adapters available in

31/2"

4″

both  $3\frac{1}{2}$ " or 4" configurations.

Fork Chevron forks available in both 2", 3" or 4" configurations. P/N: CV 66300 3″ P/N: CV 66310 4"



P/N: MI 0803591

5"x5" Right Fork Adapter P/N: MI 0803592

Spacer Kit Cast fork

P/N: MI 124002430

1

Volvo Fork Kit

### P/N: MI 124002614

springs.

Spring Shackle Adapter

Easy hook up on leaf

P/N: CV66320



Axle Fork Kit Features include a shorter front leading fork, a tighter distance between the forks, and a wide design to prevent sliding.

MCI Bus Lift Eye Attachment "Easy to hook up a bus with

this attachment"

### P/N: 124004454



Pintle Hitch Attachment Group P/N: CV 66370G



**U-Bolt Adapter** 

suspension.

Quick easy way to

P/N: 124002632

lift vehicles from rear

Crossbar Chain Hook Adapter Miller chain hook adapter, sold by the pair. P/N: 124001420 5″ P/N: 124002048 4″

**5th Wheel Power Hitch** Universal fit allows this hitch to be used on different

trucks!

P/N: ITD 1253



Autogrip Tow Ball Adapter

P/N: CV 694510G

Forklift attachment Chevron Auto-Grip II Forklift attach-ment.

P/N: 60530112K

### **Replacement Parts**

### **TOWING EQUIPMENT**

Medium Duty Endless Loop Sling Kit

The kit includes the following: 4 foot

and 12 foot blue sling

P/N: MI 124004521

and 6 foot yellow sling and an 8 foot



Vulcan Rotating Chain Rack Used in combination with a 36" or 48" tunnel box

### P/N: MI 50004944



A/C Inverter Kit (HD) 1000W

P/N: MI 50003236



Alloy Screw Pin Shackle Kit

The kit includes the following:

- Two 1 ¼" alloy master links 18 ton
- Two 1" alloy screw pin shackles 8  $\frac{1}{2}$  ton
- Two alloy screw pin shackles 17 ton. Made in the USA!

### P/N: MI 124004083

5th Wheel Adapter

P/N: 124001833

P/N: 124002645

Pintle and 5th Wheel

Pintle only

For heavy duty wreckers.



**Endless Round Sling Kit** The kit includes the following: 4 foot and 6 foot yellow sling, 8 foot and 12 foot red sling and a 12 foot and 16 foot blue sling

### P/N: MI 124002697

LED Air Guard Kit Use this kit to monitor tire pressure

### P/N: MI 03005651





The kit includes the following:

HD Chain Kit

- Two grade 80, 5/16"x10' chains with cradle grab hooks
- Two grade 80, 5/16"x20' chains with cradle grab hooks
- Two grade 80, 3/8"x10' chains with cradle grab hooks
- Two grade 80, 3/8"x20' chains with cradle grab hooks
- Two grade 100. 1/2"x 10' chains with non-cradle grab hooks
- Two grade 100, ½"x20 chains with non-cradle grab hooks
- Two grade 100, ½"x 5' chains with non-cradle grab hook on one end
- Two grade 100, 5/16"-3/8" ratchet binders

### P/N: MI 124004661

### **Chevron Replacement Parts**



Aluminum Chain Lock - 2 Way

P/N: CV 31810



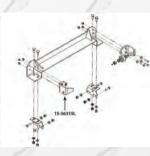
Aluminum Chain Lock - 1 Way P/N: CV 318101



Aluminum Chain Lock - 4 Way P/N: CV 318104



Aluminum Gen III Chain Lock – 2 Way P/N: MI 07001617



#### **Chevron Wheel Spacer**

Commonly used on Chevron auto grip wheel lifts. Lock with T-pin. CV-84921K - Tpin sold seperate.

P/N: CV 69740L Drivers P/N: CV 69740R Passenger

#### **Chevron Body Lock Ear**

Body lock ears. Comes complete with angle bracket, wheel and all hardware. This is a complete kit.

P/N: CV 36315KL P/N: CV 36315KR P/N: CV 36315L Ear Only P/N: CV 36315R Ear Only

Chevron Body Lock Replacement Wheel P/N: CV 36310



Chevron Body Lock Angle Weldment P/N: CV 364002

Body Lock Assembly – 10 to 20 Series Complete body lock assembly for 10 to 20 series bodies. Comes with weldment, both left and right ears, wheels and hardware.

### P/N: CV 36400K

Body Lock Assembly – All LCG Complete body lock assembly for LCG bodies. Comes with weldment, both left and right ears, wheels and hardware.

P/N: CV 364220K

### **Chevron Replacement Parts**

### **TOWING EQUIPMENT**



Chevron wheel lift T-pin. Use with Chevron series 10 - 20 carriers & 408/410 wreckers.

P/N: CV 84921 P/N: CV 84922K 12-16 ton wreckers



Chevron Wheel Grid Cam Lock Chevron style cam lock. Used for Chevron style wheel lifts only. P/N: CV 88131 3 %" P/N: CV 88132 4 3/4"



Miller Scoop Brasket Assembly Replacement miller scoop assembly. Includes lock pin w/ chain. P/N: MI 8701500 Passenger P/N: MI 8701600 Driver



Miller Scoop Brasket Assembly Replacement miller scoop assembly. Includes lock pin w/ chain. P/N: MI 896387500 Passenger P/N: MI 896380500 Driver Miller Stop Pin Assembly Replacement miller Pin assembly. P/N: MI 880411600



Chevron Control Handle Replacement handle for Chevron Knuckle carriers. P/N: CV 7A1160 Blue P/N: CV 7A1160 Gray P/N: CV 7A1160 Green P/N: CV 7A1160 Red P/N: CV 7A1155 Knuckle



Replacement Bell Crank Bell crank that attaches to valve body.

P/N: CV 7A121



Carrier ID Panels Replacement control panels for carriers P/N: CV 18214R 10-16 Series P/N: CV 18214L 10-16 Series P/N: CV 18218R 4 Car Series P/N: CV 18218L 4 Car Series

Chevron Control Handle Replacement handle for Chevron

Replacement handle for Chevron carriers. P/N: CV 7A111



Chevron Control handle Knuckle Replacement control handle pivot base for new style Chevron control handles P/N: CV 7A1155



**Control Rod Clevis** Replacement clevis for Chevron brand.

Left

Right

P/N: CV 84540 P/N: CV 84530



**Replacement Gresen Valve Stem** 

Attaches to valve body.

P/N: CV 7A010-1

Chevron Pin & Link Assembly Chevron Pin & Link Assembly Chevron Pin & Link Assembly Chevron Pin & Link Assembly

### **Replacement Parts**



## Replacement Parts TOWING EQUIPMENT



Screw In Plug Used in Autogrip crossbar.

### P/N: CV 64327



**Autogrip Chain** Used in Autogrip crossbar.

### P/N: CV 87440

Short Whip Hose Used in Autogrip crossbar.

### P/N: CV SIHYT25105

Long Whip Hose Used in Autogrip crossbar.

### P/N: CV SIHYT2535



Hose Track Renegade Wrecker, Autogrip II.

P/N: CV 69726



Detent Spring

P/N: CV 69320

Used in Autogrip crossbar.

Chain Attachment Block Used in Autogrip crossbar.

Internal Autogrip Hose 6.5"

P/N: CV SIHYT2565

#### P/N: CV 64444



Detent Ball Used in Autogrip crossbar.

P/N: CV 69325

Hex Nut Weldment Used in Autogrip crossbar.

P/N: CV 64436



Used in Autogrip crossbar.

P/N: CV 64441

Internal Autogrip Hose 10.5"

P/N: CV SIHYT251055



Replacement Coil V-20 P/N: CV 74111C



Hose Track Series 10/12 Chevron car carrier, Autogrip.

### P/N: CV 69757



Hydraforce 12V Coil

P/N: MI 0311341

### **Replacement Parts**

**Anti Tilt Rod** Bolt on. 6 <sup>3</sup>/<sub>4</sub>".

P/N: CV 0809904

Saddle Pin Shaft and base end. 1.230" diameter x 6 ¼" length.

P/N: CV 1A735



Upper Tilt Pin Series 10/14.

P/N: CV 13068

Wheel Lift Boom Extension Rod End 6'' length x 1'' diameter.

P/N: CV 643572

**Crossbar Pivot Pin** Used in Autogrip crossbar.

P/N: CV 64440

**Crossbar Pivot Pin** Used on 512.

P/N: CV 66430



Low Profile Center Pin Used in Autogrip crossbar.

P/N: CV 644402

Autogrip II Cylinder Pin Gen II.

P/N: CV 644432



**Pivot Pin** Used in Autogrip II crossbar.

P/N: CV 644452



Crossbar Pivot Pin Assembly

P/N: CV 65430



**Crossbar Pivot Pin Assembly** 

P/N: CV 0940433

## Replacement Parts TOWING EQUIPMENT



Pin Assembly for Crossbar 5/8" x 9"

P/N: MI 0900900



**Pivot Pin** Used in LCG20 crossbar

P/N: CV 65435

Power Tilt Pin 9  $\frac{1}{2}$ " length x 1  $\frac{1}{4}$ "Diameter.

P/N: CV 65715

Hydraulic Spade Pivot Pin 11 <sup>3</sup>/<sub>4</sub>" length x 1 <sup>1</sup>/<sub>4</sub>" diameter.

P/N: CV 262637

Carriage Lift Cylinder Pin 6 1/4" length x 1" diameter.

P/N: CV 65718

Power Tilt Body Pin 11  $\frac{3}{4}$ " length x 1  $\frac{1}{2}$ " diameter.

P/N: CV 65716

Weldment Arm Pin

P/N: MI 0806902

Lift Cylinder Rod End .980" diameter x 4 5/8" length.

P/N: CV 65714

## TOWING EQUIPMENT Toolbox Accessories

### **NEW STYLE**



**Replacement Chevron Toolbox Door** Chevron toolbox only. For Chevron boxes only. P/N: CV 37720A 33" P/N: CV 37820A 49" P/N: CV 37920A 65"





FRONT Miller Toolbox Latch & Key Replacement Miller Trimark Latch. P/N: MI 0303120

In The Ditch Toolbox Latch Single point latch, w/ lock. Keeps doors securely closed. P/N: ITD 7316



FRONT

**Tool Box Lanyard** Replacement lanyard for inside of toolbox. P/N: CV 5A221-Chevron P/N: ITD 7116 - In the Ditch

ITD1580-GLV



**Miller Striker Plate** Striker plate for Miller models. P/N: MI 945400800

ITD1580 20.5" Quick Mount Tuff Coat Black Finish



n The Ditch

IN THE DITCH QUICK MOUNTS Fits Pro Series tool boxes

P/N: PH 1283

**Chevron Striker Pin** 

P/N: CV 54659

**Replacement Chevron Hinge** 

Chevron hinge only.

P/N: CV 37730 33"

P/N: CV 37630 49"

P/N: CV 37930 65"

P/N: CV 37735 33"

P/N: CV 37835 49"

P/N: CV 37935 65"

FRONT

P/N: MI 0302855

BACK

boxes

Phoenix USA Latch

Replacement stainless steel T handle

latch for Phoenix USA model tool

Miller Toolbox Latch & Key

Stainless steel, single point latch, w/

lock. Keeps doors securely closed.

BACK

0

**FLAT STYLE** 

L STYLE

Quick mounts available in 4 different sizes to allow for perfect mounting height.

Use with CV 54658 latch.

P/N: ITD-1581 14.5" P/N: ITD-1584 16.5" P/N: ITD-1588 18.5" P/N: ITD-1580 20.5"

\*Also available in galvanized option for additional costs.





BACK FRONT Chevron Toolbox Latch & Key Replacement latch for Chevron box only. P/N: CV 54658 P/N: CV 54657 Gasket

"Don't forget the hardware!"



**Chevron Striker Plate** 

New style striker plate. Choose from old style pre 10' or new style 10' +. P/N: CV 376182



**Replacement Lock Cylinder** CH545 key and lock. Chevron only. P/N: CV AACH545LC



Chevron toolbox bracket Left or right side galvanized framemount bracket.

P/N: CV 37850L LCG P/N: CV 37850R LCG P/N: CV 0811136L P/N: CV 0811136R



Miller Industries Tool Box Bracket Left or right side mounting bracket P/N: MI 0805355L P/N: MI 0805355R

### **Tool Boxes & Storage**

### **TOWING EQUIPMENT**

Aluminum Box Tray Top

Box Top with dividers



Chevron Toolbox w/ Mounting Bracket Chevron toolbox with brackets. P/N: CV 37700K 33" P/N: CV 37800K 49" P/N: CV 37900K 65" stainless doors available: call for pricing



In The Ditch Pro Series Toolbox Tool boxes are customizable, can include shelving for additional cost.

P/N: ITD1536 36" P/N: ITD1548 48" P/N: ITD1570 70"





**Custom made box by East Penn** Designed to provide reliable, cost effective storage. Stainless steel cover and brackets available.

P/N: SUBMB36 36" P/N: SUBMB48 48" Stainless Face: call for pricing Box Top without dividers

The Aluminum Box Top Tray is a great way to use the space on top of your tool box to store chain or other safety accessories. They are 4" tall and can be ordered with dividers or without dividers.

P/N: ITD 1066	36″ x 16″
P/N: ITD 1121	48" x 16"
P/N: ITD 1098	60″ x 16″
P/N: ITD 1122	65″ x 16″
P/N: ITD 1067	70″ x 16″

0

Bawer Tool Boxes Black steel tool box with stainless steel lid:

#### P/N: BAW TU813503 - 18x18x48 P/N: BAW TU814000 - 18x18x60

Q

Bawer Tool Boxes Aluminum tool boxes:


#### P/N: BAW TU863500 - 18x18x48 P/N: BAW TU864000 - 18x18x60

Lumber Baskets

A solution for additional storage. Basket comes in aluminum and in different sizes to fit any tool box.

P/N: ITD128248"P/N: ITD128160"P/N: ITD128070"

In The Ditch



### Floor Jack Brackets

Slides right in place inside Pro Series Toolbox. Perfect fit for floor jack. Option also available for tunnel box or wrecker deck.

P/N: ITD1284 Insert P/N: ITD1293 Tray

### Pro Series Slide Out Drawer

Pefect solution for your storage needs

This drawer fits pefectly into your In The Ditch ProSeries toolboxes. Comes with a hardware kit and two drawer dividers.

P/N: ITD1613

## TOWING EQUIPMENT Winch Accessories



**Ramsey Winch Motor** Replacement winch motor for Ramsey 200 series.

P/N: CV 71901 Series 8 P/N: WA 34788 Series 9



Warn Free Spool Replacement air free spool ckutch kit and bearing

### P/N: WA 71370

#### Ramsey 8,000lb Winch

Industrial hyraulic grade winch. Ideal for towing cars, vans and pickups. Motor not included.

### P/N: CV 71104



Universal Tensioner (11" Wide) Cable tensioner-roller guide. Wind wire rope evenly back onto your rear mount.

### P/N: 17-2



**Universal Mounting Plate** Universal mounting plate. For use with 17-2. Will fit 11" wide drum.

### P/N: 17-2A



4 Ton Planetary Winch

P/N: CV 71102

**Tensioner Spring** 

P/N: CV A9018S

Ramsey/Warn Tensioner Plate Replacement tensioner plate for ramsey tensioner. For Chevron models.

Ramsey P/N: CV A9021 11" W Warn P/N: CV A9009N 73/4" W



Warn Tensioner Plate Replacement tensioner plate for warn tensioner. For Chevron models.

### P/N: CV A9016 10" W P/N: CV A9017 12" W



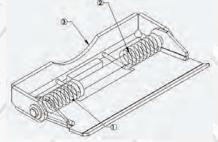
Winch Motor 4 Ton, 5 Cubic Inch

### P/N: MI 0320147



Warn Replacement Winch Exact replacement model for Chevron carriers and wreckers.

### P/N: CV 71109 9000lb P/N: CV 71106 12000lb



**Ramsey Spring Tensioner** This tensioner is specifically designed to be used on a 4 car application.

### P/N: CV A902210

Roller Horizontal CV A901520 Gen III Roller Vertical CV 0809640 Gen III Roller Vertical (short) CV 0940429 Gen II & III Ramsey Tensioner Plate CV 0320137 Gen II Ramsey Roller Horizontal CV A9R281 Gen II & III Warn Tensioner Plate CV 0751268 Gen II & III Warn



**Chevron Carrier Tensioner Assy** Complete Chevron carrier tensioner assembly. Plate, springs and tensioner.

### P/N: A9014K Pre 2/07 P/N: A9014P 3/07+

## Winch Accessories TOWING EQUIPMENT



Winch Tensioner Plate 7" width

P/N: CV A9024DP



Under Wrap Winch **Tensioner Plate** 11" Drum

### P/N: CV 0751268



**Ramsey Free Spool Shifter** Replacement free spool shifter for Chevron models.

### P/N: RW 251080



**Roller Assembly** 1.75" Diameter x 8" Length

### P/N: CV A9R281



**Roller Guide Assembly** 

P/N: CV 09018752

Side Roller Assembly

P/N: CV 315344

Applicable with Warn Tensioner.

1 3/4 " Diameter x 5  $\frac{1}{2}$ " Length.



### P/N: CV 03019524

Roller Guide Keep Pin 6.7" length

### P/N: CV 0809641



Roller Guide Keep Pin 9" length

### P/N: CV A902095

Air Switch Guard

P/N: CV 18145

**Ramsey Winch Block Adaptor** 

P/N: CV 31A05



Air Shutter Valve

P/N: CV 71717



Air Regulator Chevron Carrier Winch

P/N: CV 71713



Heavy Duty Air Tensioner

### P/N: MI 0304566



**Flipper Valve Air Switch** 

P/N: CV 71716

### SIDE PULLERS

Call Either of Our Locations for the Latest Pricing on These Units.



#### SP9000

This side puller is designed for custumization. Valve body and hydraulic hoses are not included giving an option for custom hydraulic controls. 9000lb winch and tension plate.

### P/N: ITD 4518 \$ Call for Pricing



### SP12000

This side puller is designed for custumization. Valve body and hydraulic hoses are not included giving an option for custom hydraulic controls. 12000lb winch and tension plate.

### P/N: ITD 4710 \$ Call for Pricing



**SP9000 with Integrated Controls** This side puller is ready to install. All that is needed is incoming hydraulic pressure, a hydraulic return line and connect power!

P/N: ITD 4670 \$ Call for Pricing



**SP12000 with Integrated Controls** This side puller is ready to install. All that is needed is incoming hydraulic pressure, a hydraulic return line and connect power!

P/N: ITD 4711

**\$ Call for Pricing** 

### SP20000 with Integrated Controls

This side puller comes ready to install. Just supply incoming hydraulic pressure, a hydraulic return line and connect power. 20,000lb winch with tension plate.

P/N: ITD 4700 \$ Call for Pricing

-----

Side Puller Boom Head Accepts 3/8" and 7/16" wire rope and has a 12,000 lb rating.

P/N: ITD 4229





**Back Up Alarm** 

P/N: DC 9115 square P/N: MI 0306385 round



25 Amp Switch Circuit Breaker 25 Amp M Series Rocker P/N: PU 2700500



20 Amp Euro Switch On/off LED rocker switch P/N: DC 7700100



Toggle Switch - Red or Amber Universal 3 post lighted toggle switch. 20 amp min load. Red

P/N: DC 73312 red P/N: DC 73314 amber



50 Amp Circuit Breaker 50 Amp universal two post circuit breaker. P/N: DC 71120

50 Amp Auto Reset 50 Amp high capacity auto reset. P/N: DC 76405



PTO Switch 6 Post Muncie Chelsea w/ spring action. 3 Post Muncie w/ 3 prong on/off

P/N: RM 30T35687 3P P/N: RM 30T37620 6P



In Dash Switch w/ Circuit Breaker



**Pressure Switch** Electronically actuated pressure switch for Muncie PTO

P/N: RM 30T60228



**Muncie Activation Solonoid** P/N: RM 35T40860

**Pressure Switch** P/N: RM 30T416420 Pressure Switch P/N: RM 30T37954



Eastern Division: 610-694-9234 | Western Division: 724-342-1800 For pricing and availability, visit us online at: www.eastpennpartsonline.com

# **SWITCHES**



20 Amp Toggle Switch - amber 20 Amp universal toggle switch. P/N: AD 500804



20 Amp Circuit Breaker 20 amp universal two post circuit breaker. P/N: DC 72125



### FILTERS Light Duty

Spin On Filter

on filter for

**Replacement spin** 

P/N: CV 76251



Hydraulic Filter Assemble with Housing In board tank for carriers.

P/N: CV 76270



**Replacement Drop In Filter** 

Filter Assembly Replacement filter housing assembly for wrecker and carrier applications.

P/N: CV 76250

**Replacement Drop In Filter** Stauff Filters



### **Heavy Duty**



Spin On Filter Replacement spin on filter for Vulcan Heavy Duty

### P/N: MI 9018089



Spin On Filter Replacement spin on filter for rotators and integrated heavy.

P/N: MI 0300146





Spin On Filter Replacement spin on filter for current integrated heavy.

P/N: MI 0305040



P/N: MI 0307063



**Drop In Filter** Replacement Drop In filter for rotators.

P/N: MI 0310636

## High Visibility Outerwear OUTERWEAR

Never again will you have to worry about not being visible on the roadways. We carry a full line of high visibility Class 3 outerwear. All of our outerwear is ANSI compliant! From cold weather, to wind and rain, we have the gear to keep you protected from the elements while also keeping you visible to potential hazards. Buy in bulk to save money! All clothing is available in sizes L-3XL unless otherwise noted. Special orders can be made for alternate sizes, additional fees may apply.



Waterproof winter bomber jacket with removable liner. P/N: PET LBBJ-C3 L-XL P/N: PET LBBJ-C3 2XL-3XL

Two toned sweatshirt with liner P/N: PET LBHSW-C3 L-XL P/N: PET LBHSW-C3 2XL-3XL

High Visibility Short Sleeve T-shirt PN: PET LTS3 ANSI S-2XL

SCREEN PRINTING **CAN BE ADDED** FOR ADDITIONAL FEES ON QUANTITIES OF **10 OR MORE** 



Waterproof rain jacket P/N: PET LBRJK-C3 L-XL P/N: PET LBRJK-C3 2XL-3XL



Winter beanie cap P/N: PET LBE-S1 **One Size** 



Waterproof rain pants

P/N: PET LBPP-CE L-XL

P/N: PET LBPP-CE 2XL-3XL

High visibility safety vest with zipper closure P/N: PET LVM3-CB1 L-XL P/N: PET LVM3-CB1 2XL-3XL

Waterproof leggings. Priced per pair P/N: PET LOG-CE **One Size** 



### www.eastpennpartsonline.com



## **RETURN POLICY**

You may return any new, unopened items sold and fulfilled by East Penn Truck Equipment within 10 days of delivery for a full credit to your account for the price of the item excluding shipping costs. Products must be in the original box, have a packing slip and reason noted for being returned. Once item is received, a credit will be issued to your account for the price of the item excluding shipping costs. We will only pay shipping costs if the return is a result of our error (incorrect or defective item). Item's being returned within 10 days are subject to a 15 % restocking fee. Defective merchandise will be sent back to us via prepaid UPS freight for warranty consideration and repair by original manufacturer of the product. This policy excludes electrical parts which are non-returnable and non-refundable.

### SHIPPING INFORMATION

All products are shipped via UPS up to 100lbs. Items weighing over the alloted weight discription will be shipped via truck freight. Shipping charges are applied to your invoice at the time of shipment. East Penn ships to all of the lower 48 states. East Penn Truck Equipment reserves the right to direct ship items from distributors if items are currently not in stock. Items not in stock will ship out as soon as the product becomes available to us. Shipping fees are subject to change at any time.

\*Disclosure: Copyright 11/1/2023 East Penn Truck Equipment. Please visit our online parts store to view the latest pricing

### **FINANCING AVAILABLE!**

East Penn offers financing on all trucks and equipment with a short credit application process and easy review process. Getting the truck of your dreams has never been easier!

Call our finance department today!



## EASTPENN TRUCK EQUIPMENT INC

PRODUCTS THE PEOPLE. THE PRIDE...SINCE 1998

### WHY EAST PENN TRUCK EQUIPMENT?

- Knowledgeable staff
- Finance programs Available with quick turnaround, simple credit application and new start up programs
- Expert installation, custom manufacturing, state of the art paint booth - This process ensures our total commitment to provide you with quality and custom satisfaction for many years of trouble free service
- Factory trained installation team
- All makes and models available

# 

SALES • SERVICE • PARTS • RESTORATION • PAINT

### WWW.EASTPENNTRUCKS.COM



Peterbilt SUZU (FREIGHTLINER) (Fird



